

# Factsheet 1 June 2022

## **3U Holding AG**

Avg. consensus price target EUR 3.90 Up-/Downside 56.6% BUY Consensus rating



| KEY MEASURES 2021 |               |      |                |  |
|-------------------|---------------|------|----------------|--|
| Revenue growth    | EBITDA-Margin | EPS  | PE-Ratio 2022E |  |
| -8.4%             | 20%           | 0.10 | 24.7x          |  |

## **COMPANY DESCRIPTION**

3U Holding AG is a diversified holding and management company with a strong focus on megatrends in the areas of Cloud Computing, eCommerce and Renewable Energies. The company operates through three business segments which are Information and Telecommunications Technology (ITC), Sanitary, Heating and Air Conditioning Technology (SHAC) and Renewable Energies (RE).

The ITC segment includes a key subsidiary, weclapp, which offers a leading cloud-based ERP/CRM system for small and medium sized-enterprises, showing high margin annual revenue growth of >50%. Further activities are the legacy telecom operations and data center services. The SHAC segment focuses on a further key subsidiary, selfio, an eCommerce provider for the distribution of products for heating, water management and air conditioning systems to DIY customers and self-builders (B2C). Finally, the Renewable Energies segment covers power generation using wind and solar parks with a capacity at c. 56 MW.

## **COMPANY DETAILS MANAGEMENT**

Company name: 3U Holding AG

Address: Frauenbergstrasse 31-33

ZIP, city: 35039 Marburg Country: Germany

Tel: +49 (0) 6421 999 0 Phone: Fax: +49 (0) 6421 999 1222 Fax:

E-mail: ir@3u.net Web: www.3u.net Company seat: Marburg

Registered court: Amtsgericht Marburg

HRB 4680 Register number: VAT-ID number: DE189243380

**SHARE PERFORMANCE** 

## **Christoph Hellrung**

Mr Hellrung was reappointed as Chief Financial Officer and member of the board in 2022.

## **Uwe Knoke**

Member of the management board since 2021. He is

responsible for finance (CFO).

## **Andreas Odenbreit**

**SHARE DATA** 

Member of the management board since 2011. He is in charge of legal, administration and human relations. He joined

3U Holding AG in 2005.

# -3U Holding AG -— DAX

### ISIN: DE0005167902 WKN: 516790 Share type Ordinary shares **Bloomberg Code** UUU:GR Home exchange Frankfurt Index Prime Standard Number of shares 35,314,016 Previous close EUR 2.49 4.78 52 week high 52 week low 2.28 36.000 30 days avg. trading volume Market capitalization EUR 85.9m Sector Industrial Goods & Services

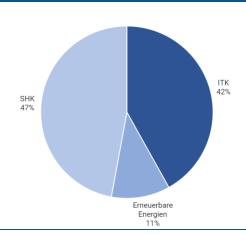
## **EQUITY STORY - WHY TO INVEST**

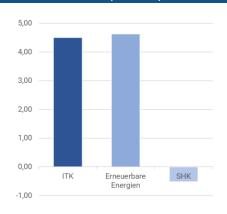
- 3U Holding AG has an experienced management team, a successful track record and promising business activities in different fields of megatrends like Cloud Computing and eCommerce. Through its diversified portfolio, the company operates a very robust and resilient business model as proven during the year 2020. Further growth is expected in the short and mid-term with a CAGR 20-23E of +11%. (exclusive of divested subsidiary ClimaLevel)
- Recurring and stable cashflow generation is achieved by the Renewable Energy segment, while growth is expected by focusing on the strategic core assets weclapp and selfio. A further concentration on these fast-growing core businesses should lead to a reduction of valuation discount of the holding company. Additional value potential is provided by the expected IPO of weclapp.
- Since 2016, the company steadily increased sales, profitability, and dividend payments and hence, shareholder value. All segments contribute to profitability and this with a positive development. Therefore, increasing profitability is expected.



## SALES BY SEGMENTS 2021 (in %)

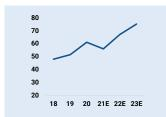
## **EBITDA BY SEGMENTS 2021 (in EURm)**





| P&L data           | 2018  | 2019  | 2020  | 2021  | 2022E | 2023E |
|--------------------|-------|-------|-------|-------|-------|-------|
| Sales              | 48.0  | 51.4  | 61.1  | 55.9  | 67.1  | 75.2  |
| Sales growth in %  | 2.3%  | 7.2%  | 18.7% | -8.4% | 20.0% | 12.0% |
| EBITDA             | 6.7   | 10.1  | 11.6  | 11.2  | 10.7  | 12.4  |
| EBITDA margin in % | 14.0% | 19.6% | 18.9% | 20.1% | 16.0% | 16.5% |
| EBIT               | 2.7   | 5.5   | 5.9   | 5.7   | 5.7   | 7.5   |
| EBIT margin in %   | 5.6%  | 10.7% | 9.7%  | 10.3% | 8.4%  | 9.9%  |
| Earnings per share | 0.06  | 0.12  | 0.09  | 0.10  | 0.10  | 0.14  |
| Dividend per share | 0.03  | 0.04  | 0.05  | 0.05  | 0.05  | 0.05  |

Sales EPS ROCE Dividend Yield









| B/S and valuation | 2018  | 2019  | 2020  | 2021  | 2022E | 2023E |
|-------------------|-------|-------|-------|-------|-------|-------|
| Net debt          | 10.9  | 1.5   | -6.3  | -10.8 | -12.5 | -15.1 |
| Net debt / EBITDA | 1.6x  | 0.1x  | -0.5x | -1.0x | -1.2x | -1.2x |
| ROCE              | 4.0%  | 7.7%  | 7.8%  | 7.4%  | 7.1%  | 8.9%  |
| Dividend yield    | 1.2%  | 1.6%  | 2.0%  | 2.0%  | 2.0%  | 2.0%  |
| P/B ratio         | 1.28  | 1.42  | 1.48  | 1.54  | 1.59  | 1.67  |
| FCF yield         | -2.7% | 1.7%  | 1.1%  | 6.1%  | 3.7%  | 5.3%  |
| EV/EBIT           | 35.8x | 15.9x | 13.4x | 13.1x | 13.0x | 9.5x  |
| P/E ratio         | 42.7x | 20.2x | 26.3x | 24.3x | 24.7x | 18.2x |

| SHAREHOLDERS           |       | PRODUCTS & SERVICES |
|------------------------|-------|---------------------|
| Michael Schmidt        | 25.5% |                     |
| Jürgen Beck-Bazlen     | 3.9%  |                     |
| Lupus alpha Investment | 3.4%  |                     |
| Management             | 0.2%  |                     |
| Free Float             | 67.0% |                     |

# COMPANY DETAILS INVESTOR RELATIONS CONTACT

11.05.2022 Q1 2022 results - Earnings Call at 10:00 CEST 25.05.2022 Annual General Meeting (AGM) 2022 10.08.2022 H1 / Q2 2022 results Q3 2022 results

Head of Investor Relations Tel: +49 (0) 6421 999 1200 Fax: +49 (0) 6421 999 1222

Mail: IR@3u.net

Dr. Joachim Fleing

Information compiled and enriched by SRH AlsterResearch AG, Himmelstrasse 9, 22299 Hamburg, Germany