

Factsheet 1 March 2023

3U Holding AG

Avg. consensus price target EUR 5.70 Up-/Downside 32.3% Consensus rating BUY



KEY MEASURES 2022E				
Revenue growth	EBITDA-Margin	EPS	PE-Ratio 2022E	
12.6%	263%	4.40	53.0x	

COMPANY DESCRIPTION

3U Holding AG is a diversified holding and management company with a strong focus on megatrends in the areas of eCommerce and Renewable Energies. The company operates through three business segments which are Information and Telecommunications Technology (ITC), Sanitary, Heating and Air Conditioning Technology (SHAC) and Renewable Energies (RE).

The ITC segment included the subsidiary, weclapp, which was sold and now supplies the company with a significant volume of cash (eAR: more than EUR 190m). Further activities are the legacy telecom operations and data center services. The SHAC segment focuses on a further key subsidiary, selfio, an eCommerce provider for the distribution of products for heating, water management and air conditioning systems to DIY customers and self-builders (B2C). Finally, the Renewable Energies segment covers power generation using wind and solar parks with a capacity at c. 56 MW.

COMPANY DETAILS MANAGEMENT Company name: 3U Holding AG **Christoph Hellrung** Address: Frauenbergstrasse 31-33 Mr Hellrung was reappointed as Chief Financial Officer and member of the board in 2022. ZIP, city: 35039 Marburg Country: Germany **Uwe Knoke** Phone: Tel: +49 (0) 6421 999 0 Member of the management board since 2021. He is Fax: +49 (0) 6421 999 1222 Fax: responsible for Strategy and Business Development. ir@3u.net E-mail: Web: www.3u.net **Andreas Odenbreit** Company seat: Marburg Member of the management board since 2011. He is in Registered court: **Amtsgericht Marburg** charge of legal, administration and human relations. He joined

3U Holding AG in 2005.

Register number: HRB 4680 VAT-ID number: DE189243380

SHARE PERFORMANCE SHARE DATA



ISIN: DE0005167902 WKN: 516790 Share type Ordinary shares **Bloomberg Code** UUU:GR Home exchange Frankfurt Index Prime Standard Number of shares 35.83m Previous close EUR 4.31 52 week high 5.86 52 week low 2.06 30 days avg. trading volume 36.000 Market capitalization EUR 154.4m Sector Industrial Goods & Services

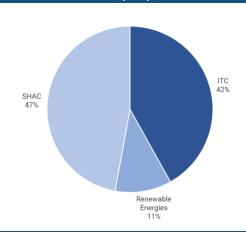
EQUITY STORY - WHY TO INVEST

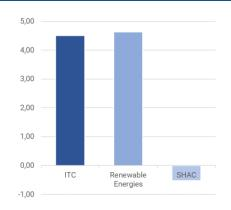
- 3U Holding AG has an experienced management team, a successful track record and promising business activities in different fields of megatrends like digitization, renewable energy, and eCommerce. Through its diversified portfolio, the company operates a very robust and resilient business model as proven during the year 2020. Further growth is expected in the short and mid-term with a CAGR 20-23E of +11% (exclusive of divested subsidiary ClimaLevel).
- Recurring and stable cashflow generation is achieved by the Renewable Energy segment, while growth is expected by focusing on the strategic core assets, e.g., selfio. A further concentration on these fast-growing core businesses should lead to a reduction of valuation discount of the holding company.
- Since 2016, the company steadily increased sales, profitability, and dividend payments and hence, shareholder value. All segments contribute to profitability and this with a positive development. Therefore, increasing profitability is expected.



SALES BY SEGMENTS 2021 (in %)

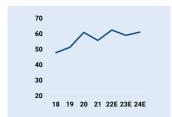
EBITDA BY SEGMENTS 2021 (in EURm)





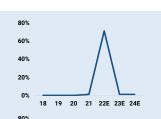
P&L data	2019	2020	2021	2022E	2023E	2024E
Sales	51.4	61.1	55.9	63.0	59.2	61.3
Sales growth in %	7.2%	18.7%	-8.4%	12.6%	-6.0%	3.5%
EBITDA	10.1	11.6	11.2	165.9	9.8	10.1
EBITDA margin in %	19.6%	18.9%	20.1%	263.4%	16.5%	16.5%
EBIT	5.5	5.9	5.7	160.9	4.9	5.4
EBIT margin in %	10.7%	9.7%	10.3%	255.3%	8.2%	8.8%
Earnings per share	0.12	0.09	0.10	4.40	0.08	0.09
Dividend per share	0.00	0.00	0.05	3.00	0.05	0.05

Sales **EPS** ROCE **Dividend Yield**









B/S and valuation	2019	2020	2021	2022E	2023E	2024E
Net debt	1.5	-6.3	-12.5	-169.0	-65.7	-67.8
Net debt / EBITDA	0.1x	-0.5x	-1.1x	-1.0x	-6.7x	-6.7x
ROCE	7.7%	7.8%	7.2%	68.2%	3.7%	4.1%
Dividend yield	0.0%	0.0%	1.2%	69.6%	1.2%	1.2%
P/B ratio	1.42	1.48	1.59	5.88	2.96	3.00
FCF yield	1.1%	0.7%	3.5%	102.1%	2.2%	2.1%
EV/EBIT	28.4x	24.9x	24.7x	-0.1x	18.2x	16.1x
P/E ratio	34.9x	45.5x	42.1x	1.0x	53.0x	47.1x

SHAREHOLDERS		PRODUCTS & SERVICES
Michael Schmidt	25.5%	
Jürgen Beck-Bazlen	3.9%	
Management	0.2%	
Free Float	70.4%	

COMPANY DE	TAILS	INVESTOR RELATIONS CONTACT	
29.03.2023	FY 2022 results and Annual Report	Dr. Joachim Fleïng	
10.05.2023	Q1 2023 results	Head of Investor Relations	
15.05.2023	Annual General Meeting	Tel: +49 (0) 6421 999 1200	
14.08.2023	H1 / Q2 2023 results	Fax: +49 (0) 6421 999 1222	
08.11.2023	Q3 2023 results	Mail: IR@3u.net	